
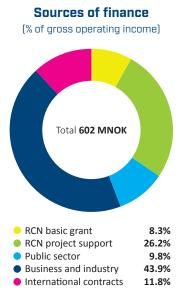
SINTEF Ocean

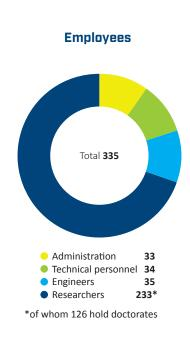
SINTEF Ocean carries out research and innovation linked to the ocean space on behalf of national and international industrial clients in the maritime, offshore petroleum, fishing and aquaculture markets. The Institute also has one of the world's leading research groups in the field of marine environmental technology. Our ambition is to maintain Norway's leading position in marine technology and biomarine research by combining outstanding professional research and our position at the global cutting edge in the fields of analysis and concept development.

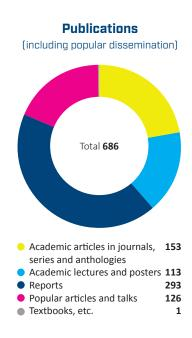


 $The \ unveiling \ of \ a \ model \ of \ the \ zero-emission \ vessel \ Yara \ Birkeland \ at \ SINTEF \ in \ Trondheim.$

Photo: Ole Martin Wold

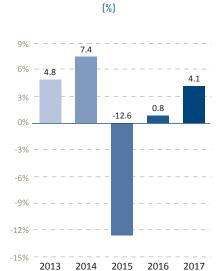




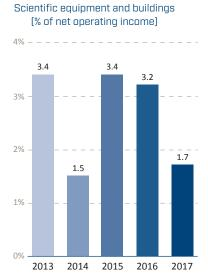


2014 2015 2016 2017

Net operating income



Net operating margin



Investments

Key financial figures

100

2013	2014	2015	2016	2017
316	332	303	279	602
273	285	244	227	465
13	21	-31	2	19
15	19	-29	1	18
109	98	97	88	144
271	292	272	262	611
380	390	390	369	756
238	252	223	223	383
142	138	146	127	373
380	390	390	369	756
4.8	7.4	-12.6	0.8	4.1
1.8	2.7	-5.0	3.8	5.5
3.1	3.9	-14.2	1.7	8.4
5	57	12	41	118
1.9	2.1	1.9	2.2	1.7
62.7	64.6	60.4	63.8	50.7
157	159	131	141	256
	316 273 13 15 109 271 380 238 142 380 4.8 1.8 3.1	316 332 273 285 13 21 15 19 109 98 271 292 380 390 238 252 142 138 380 390 4.8 7.4 1.8 2.7 3.1 3.9 5 57 1.9 2.1	316 332 303 273 285 244 13 21 -31 15 19 -29 109 98 97 271 292 272 380 390 390 238 252 223 142 138 146 380 390 390 4.8 7.4 -12.6 1.8 2.7 -5.0 3.1 3.9 -14.2 5 57 12 1.9 2.1 1.9	316 332 303 279 273 285 244 227 13 21 -31 2 15 19 -29 1 109 98 97 88 271 292 272 262 380 390 390 369 238 252 223 223 142 138 146 127 380 390 390 369 4.8 7.4 -12.6 0.8 1.8 2.7 -5.0 3.8 3.1 3.9 -14.2 1.7 5 57 12 41 1.9 2.1 1.9 2.2