# SINTEF Energy Research

SINTEF Energy Research's mission is: We shape the future's energy solutions

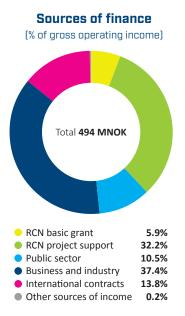
We work from three main perspectives:

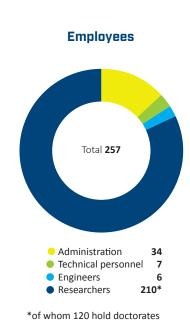
- Norway: Continuity of supply and competitiveness
- Europe: Innovation to realize energy and climate targets
- Globally: Sustainable energy systems

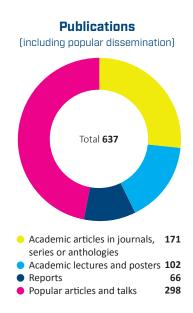
Our strategic focus is on transmission, smartgrids, hydrogen, offshore energy systems, zero-emission transport, energy efficiency, CCS, hydropower, offshore wind, and bioenergy.



Kristin Jordal is a Research Manager at SINTEF Energy, and has led the CEMCAP-project funded by the European Commission. CEMCAP partners have looked at  $5 CO_2$ -capture technologies for the cement industry. This is an important project since more than 5% of manmade  $CO_2$ -emissions come from cement production. Volker Hoenig from VDZ received his sample from Kristin Jordal after presenting the CEMCAP oxyfuel research. The project was selected to be featured on EU's research portal, Cordis.

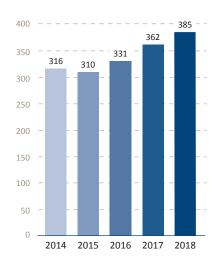






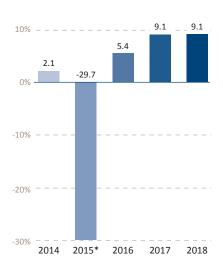
## Net operating income

(MNOK)



# Net oprating margin

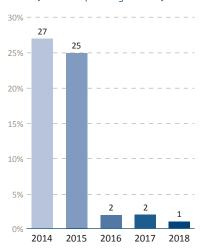
[%]



\* Operating margin inclusive of a one-off expenditure item of NOK 79 million in connection with the change-over to the new pension scheme.

#### Investments

Scientific equipment and buildings (% of net operating income)



### **Key financial figures**

млок	2014	2015	2016	2017	2018
Result					
Gross operating income	399	397	439	467	494
Net oprating income	316	310	331	362	385
Operating result	7	-92	18	33	35
Annual result	13	-63	14	28	28
Balance					
Fixed assets	219	252	237	221	210
Current assets	404	292	288	384	408
Sum assets	623	544	524	605	618
Equity capital	406	325	339	368	396
Liabilities	217	219	185	237	222
Sum equity and liabilities	623	544	524	605	618
Profitability					
Operating margin %	2.1	-29.7	5.4	9.1	9.1
Total profitability %	5.0	-13.9	4.6	7.0	6.5
Profitability of equity capital %	6.9	-23.2	6.1	10.6	10.0
Liquidity					
Net cash flow from operational activities	-32	49	33	98	14
Degree of liquidity	1.9	1.3	1.6	1.6	1.8
Solidity					
Equity capital %	65.2	59.7	64.7	60.8	64.1
Operating working capital	189	74	104	148	187